

Merger with Level One Bancorp, Inc. November 4, 2021

First Merchants Corporation 200 E. Jackson St., P.O. Box 792, Muncie, IN 47305 765.747.1500

1

M

# **Forward Looking Statements**

This presentation contains forward-looking statements made pursuant to the safe-harbor provisions of the Private Securities Litigation Reform Act of 1995. Such forward-looking statements can often, but not always, be identified by the use of words like "believe", "continue", "pattern", "estimate", "project", "intend", "anticipate", "expect" and similar expressions or future or conditional verbs such as "will", "would", "should", "could", "might", "can", "may", or similar expressions. These forward-looking statements include, but are not limited to, statements relating to the expected timing and benefits of the proposed merger (the "Merger") between First Merchants Corporation ("First Merchants") and Level One Bancorp. Inc. ("Level One"), including future financial and operating results, cost savings, enhanced revenues, and accretion/dilution to reported earnings that may be realized from the Merger, as well as other statements of expectations; statements regarding the Merger, and other statements of First Merchants' goals, intentions and expectations; statements regarding the First Merchants' business plan and growth strategies; statements regarding the asset guality of First Merchants' loan and investment portfolios; and estimates of First Merchants' risks and future costs and benefits whether with respect to the merger or otherwise. These forward-looking statements are subject to significant risks, assumptions and uncertainties that may cause results to differ materially from those set forth in forward-looking statements, including, among other things; the risk that the businesses of First Merchants and Level One will not be integrated successfully or such integration may be more difficult, time-consuming or costly than expected; expected revenue synergies and cost savings from the Merger may not be fully realized or realized within the expected time frame; revenues following the Merger may be lower than expected; customer and employee relationships and business operations may be disrupted by the Merger; the ability to obtain required regulatory approvals or the approval of Level One's common shareholders, and the ability to complete the Merger on the expected timeframe; possible changes in monetary and fiscal policies, and laws and regulations; the effects of easing restrictions on participants in the financial services industry; the cost and other effects of legal and administrative cases; possible changes in the credit worthiness of customers and the possible impairment of collectability of loans; fluctuations in market rates of interest; competitive factors in the banking industry: changes in the banking legislation or regulatory regul like First Merchants' affiliate bank; continued availability of earnings and excess capital sufficient for the lawful and prudent declaration of dividends; changes in market, economic, operational, liquidity, credit and interest rate risks associated with the First Merchants' business; the severity and duration of the COVID-19 pandemic and its impact on general economic and financial market conditions and First Merchants' business, results of operations, and financial condition; and other risks and factors identified in each of First Merchants' filings with the Securities and Exchange Commission ("SEC"). First Merchants undertakes no obligation to update any forward-looking statement, whether written or oral, relating to the matters discussed in this presentation or press release. In addition, First Merchants' past results of operations do not necessarily indicate its anticipated future results.

#### ADDITIONAL INFORMATION

Communications in this presentation do not constitute an offer to sell or the solicitation of an offer to buy any securities or a solicitation of any proxy vote or approval. First Merchants will file a Registration Statement on Form S-4 with the SEC in connection with the proposed Merger that will include a Proxy Statement for Level One and a Prospectus for First Merchants, which, when finalized, will be submitted to Level One common shareholders for their consideration. INVESTORS ARE URGED TO READ THE PROXY STATEMENT PROSPECTUS REGARDING THE MERGER WHEN IT BECOMES AVAILABLE, AS WELL AS ANY OTHER RELEVANT DOCUMENTS CONCERNING THE PROPOSED TRANSACTION, TOGETHER WITH ALL AMENDMENTS OR SUPPLEMENTS TO THOSE DOCUMENTS, AS THEY WILL CONTAIN IMPORTANT INFORMATION. When filed, this document and other documents relating to the Merger filed by First Merchants and Level One can be obtained free of charge from the SEC's website at <u>www.sec.gov</u>.

First Merchants and Level One and certain of their directors and executive officers may be deemed to be participants in the solicitation of proxies from the common shareholders of Level One in connection with the proposed Merger. Information about the directors and executive officers of First Merchants is set forth in the proxy statement for First Merchants' 2021 annual meeting of shareholders, as filed with the SEC on Schedule 14A on April 1, 2021, which information has been updated by First Merchants from time to time in subsequent filings with the SEC. Information about the directors of Level One will be set forth in the Proxy Statement-Prospectus relating to the proposed Merger when it becomes available. Additional information regarding the interests of these participants, including Level One's officers and directors, will also be included in the Proxy Statement-Prospectus regarding the proposed merger when it becomes available.

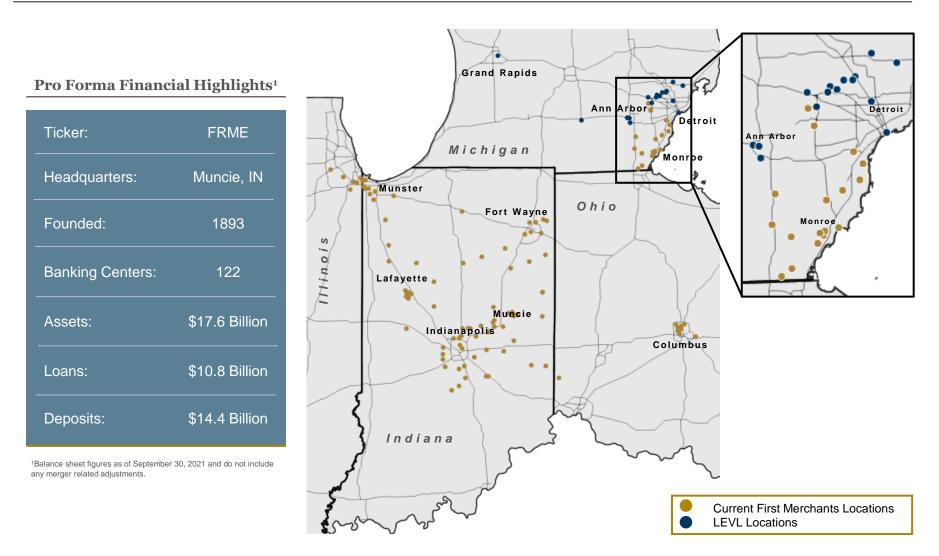
#### NON-GAAP FINANCIAL MEASURES

These slides contain non-GAAP financial measures. For purposes of Regulation G, a non-GAAP financial measure is a numerical measure of the registrant's historical or future financial performance, financial position or cash flows that excludes amounts, or is subject to adjustments that have the effect of excluding amounts, that are included in the most directly comparable measure calculated and presented in accordance with GAAP in the statement of income, balance sheet or statement of cash flows (or equivalent statements) of the issuer; or includes amounts, or is subject to adjustments that have the effect of including amounts, that are excluded from the most directly comparable measure so calculated and presented. In this regard, GAAP refers to generally accepted accounting principles in the United States. Pursuant to the requirements of Regulation G, First Merchants Corporation has provided reconciliations within the slides, as necessary, of the non-GAAP financial measure to the most directly comparable GAAP financial measure.



# **A Leading Midwest Banking Franchise**

#### Partnership Enhances Scale and Expands Michigan Metro Footprint





# **Transaction Highlights**

| Strategically<br>Compelling | <ul> <li>Further establishes FRME as a leading Midwest banking franchise by adding a proven growth-oriented bank in a substantial metro market</li> <li>Enhances scale in Michigan and creates southeast Michigan's premier community bank         <ul> <li>Pro forma entity will have the #1 deposit market share amongst community banks with less than \$50 billion in total assets in the combined Detroit, Monroe and Ann Arbor region with ~\$3.4 billion of deposits</li> </ul> </li> <li>Complements our existing southeast Michigan footprint and expands presence in the attractive Detroit, Ann Arbor and Grand Rapids markets</li> <li>LEVL's commercial-oriented and growing consumer/mortgage platform, low-cost deposit base and compatible culture makes it the right partner to advance long-term performance goals</li> </ul> |
|-----------------------------|---|
| Financially<br>Attractive   | <ul> <li>Double-digit earnings accretion in first full year of cost savings recognition (2023)</li> <li>Manageable TBV dilution at closing, inclusive of all transaction expenses, with an earnback of 2.9 years using the crossover method</li> <li>Regulatory capital remains above well-capitalized threshold</li> </ul>   |
| Attractive                  | <ul> <li>Completed comprehensive due diligence process</li> <li>Experienced acquirer, core competency in integration processes</li> </ul>   |

- Risk Profile
- LEVL's experienced executive team with extensive larger bank and M&A experience

### **Transaction Summary**

| Buyer                              | <ul> <li>First Merchants Corporation ("FRME")</li> <li>Muncie, Indiana</li> <li>Established 1893</li> </ul>   |
|------------------------------------|---|
| Seller                             | <ul> <li>Level One Bancorp, Inc. ("LEVL")</li> <li>Farmington Hills, Michigan</li> <li>Established 2007</li> </ul>  |
| Consideration                      | <ul> <li>0.7167 shares of FRME common stock and \$10.17 per share in cash for each share of LEVL common stock</li> <li>Approximately 75% stock and 25% cash</li> </ul>                                    |
| Transaction Value <sup>1</sup>     | <ul> <li>\$323.5 million in aggregate</li> <li>\$41.35 per share</li> </ul>   |
| Transaction Multiples <sup>1</sup> | <ul> <li>188% of tangible book value</li> <li>12.0x 2022E consensus earnings</li> <li>7.9x 2022E consensus earnings + fully phased cost savings</li> </ul>  |
| Pro Forma Ownership                | <ul> <li>Approximately 91% FRME / 9% LEVL</li> </ul>  |
| Board Representation               | <ul> <li>One existing LEVL board member to join the FRME corporate board</li> </ul>   |
| Approvals & Closing                | <ul> <li>LEVL shareholder approval and customary regulatory approvals</li> <li>1<sup>st</sup> half 2022 expected closing</li> <li>System integration scheduled for 3<sup>rd</sup> Quarter 2022</li> </ul> |

### First Merchants Corporation

### **Overview of Level One Bancorp, Inc.**

Best in Class Metro-Focused Michigan Banking Franchise

### **Company Highlights**

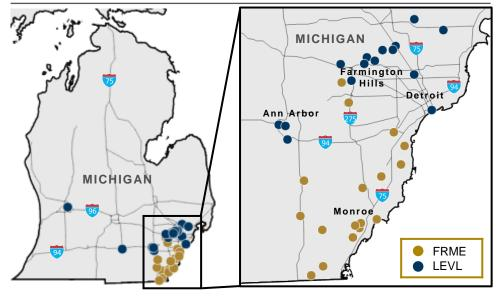
- Largest<sup>1</sup> independent franchise in southeast Michigan<sup>2</sup>
- Level One serves the Detroit MSA with a population of over 4.3 million that's buoyed by the stability of the auto industry and rapidly growing technology sector
- Strong asset generating platform with ~\$550 million in loan growth (ex PPP) since 2017, a 12% CAGR
  - Has maintained pristine asset quality with average net charge-offs of 0.06% since 2017
- Entrepreneurial culture driven with passion, relationship focused and humble yet confident values

🚺 Level One

### **Financial Highlights**

| 2018    | 2019   | 2020   | 2021Q3   |
|---------|--|--|--|
|         |  |  |  |
| \$1,416 | \$1,585  | \$2,443  | \$2,544  |
| \$1,127 | \$1,228  | \$1,724  | \$1,720  |
| \$1,135 | \$1,135  | \$1,963  | \$2,067  |
| \$142   | \$161  | \$150  | \$167  |
|         |  |  |  |
| 1.07%   | 1.08%  | 0.88%  | 1.50%  |
| 10.7%   | 9.9%   | 10.6%  | 16.3%  |
| 69.0%   | 68.0%  | 62.4%  | 60.2%  |
|         | \$1,416<br>\$1,127<br>\$1,135<br>\$142<br>1.07%<br>10.7% | \$1,416         \$1,585           \$1,127         \$1,228           \$1,135         \$1,135           \$142         \$161           1.07%         1.08%           10.7%         9.9% | \$1,416         \$1,585         \$2,443           \$1,127         \$1,228         \$1,724           \$1,135         \$1,135         \$1,963           \$142         \$161         \$150           1.07%         1.08%         0.88%           10.7%         9.9%         10.6% |

#### **Geographic Footprint**



#### **Deposit Market Share by County**

| County    | Market<br>Rank | Branches | Deposits<br>(\$000) | Mkt. Share<br>(%) | % of<br>Franchise |
|-----------|----------------|----------|---------------------|-------------------|-------------------|
| Oakland   | 10             | 9        | 1,608,978           | 1.9               | 78.2              |
| Washtenaw | 12             | 3        | 276,395             | 2.2               | 13.4              |
| Wayne     | 16             | 2        | 77,388              | 0.1               | 3.8               |
| Macomb    | 12             | 1        | 43,133              | 0.2               | 2.1               |
| Kent      | 22             | 1        | 29,363              | 0.1               | 1.4               |
| Jackson   | 11             | 1        | 23,016              | 0.8               | 1.1               |

### First Merchants Corporation

<sup>1</sup>Excludes banks with greater than \$50 billion in total assets.

<sup>2</sup>Southeast Michigan market includes the Detroit, Monroe and Ann Arbor MSAs. Source: S&P Global Market Intelligence; FDIC Summary of Deposits as of June 30, 2021

### **Enhances Scale in Michigan**

More Than Doubles FRME's Presence in Highly Attractive Southeast Michigan Markets



#### Combined Detroit, Ann Arbor & Monroe Market Share

| Rank | Institution (ST)                   | Branches | Deposits<br>(\$000) | Mkt. Share<br>(%) |
|------|------------------------------------|----------|---------------------|-------------------|
| 1    | JPMorgan Chase & Co. (NY)          | 128      | 65,671,292          | 30.25             |
| 2    | Comerica Inc. (TX)                 | 150      | 36,103,046          | 16.63             |
| 3    | Bank of America Corporation (NC)   | 70       | 28,866,549          | 13.30             |
| 4    | Huntington Bancshares Inc. (OH)    | 176      | 21,629,433          | 9.96              |
| 5    | The PNC Finl Svcs Grp (PA)         | 83       | 17,256,878          | 7.95              |
| 6    | New York Community Bancorp (NY)    | 67       | 14,914,246          | 6.87              |
| 7    | Fifth Third Bancorp (OH)           | 70       | 8,389,349           | 3.86              |
| 8    | Citizens Financial Group Inc. (RI) | 72       | 6,702,553           | 3.09              |
| 9    | Combined                           | 33       | 3,405,902           | 1.57              |
| 9    | Arbor Bancorp Inc. (MI)            | 18       | 2,813,303           | 1.30              |
| 10   | Level One Bancorp Inc. (MI)        | 15       | 2,005,894           | 0.92              |
| 13   | First Merchants Corp. (IN)         | 18       | 1,400,008           | 0.64              |



| Attractive and Diversified Metro Markets |  |  |  |  |
|--|--|--|--|--|
| Detroit<br>MSA                           | <ul> <li>17 Fortune 1000 companies are headquartered within the Detroit MSA         <ul> <li>Nearly 60% of all Fortune 500 companies have at least one business location in Oakland County</li> </ul> </li> <li>Home to over 28,000 small-to-large<sup>3</sup> sized businesses         <ul> <li>Michigan ranks 4<sup>th</sup> for middle market companies owned by women and minorities</li> </ul> </li> <li>The Detroit MSA has a population of over 4 million people of which ~1.3 million live in Oakland County (the USA's wealthiest county<sup>4</sup> not on the East or West Coasts)</li> </ul> |  |  |  |
| Ann<br>Arbor<br>MSA                      | <ul> <li>Ann Arbor is the "Most Educated City" in America</li> <li>Home to over 2,500 small-to-large<sup>3</sup> sized businesses</li> <li>Population of ~369 thousand with a highly attractive demographic profile         <ul> <li>Median Household Income of ~\$79K with expected 5-year income growth of 12.6%</li> </ul> </li> </ul>  |  |  |  |

 The combined company will have 3 branches and ~\$276 million of deposits in the Ann Arbor MSA

7

#### Notable Employers in Detroit & Ann Arbor MSAs



<sup>1</sup>Excludes banks with total assets greater than \$50 billion.

<sup>2</sup>Southeast Michigan market includes the Detroit, Monroe and Ann Arbor MSAs.

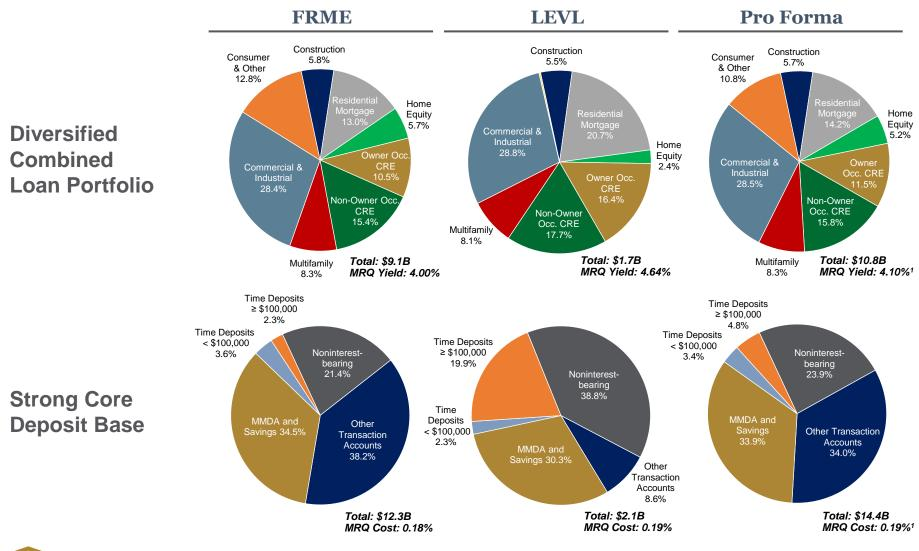
<sup>3</sup>Includes businesses with between 10-999 employees.

<sup>4</sup>Includes counties with more than 1 million in population.

Source: S&P Global Market Intelligence; ProximityOne; WalletHub; Oakland County website; DetroitChamber.com; DetroitDataCenter.org; Ann Arbor SPARK; FDIC Summary of Deposits as of June 30, 2021.

### **Pro Forma Loans & Deposits**

LEVL's Commercial-Focused Loan Portfolio and Low-Cost Deposit Base Complements Our Franchise



First Merchants Corporation

8

## **Summary Financial Impact & Assumptions**

|                  | <ul> <li>10.4% EPS accretion for 2023 (with fully phased cost savings)</li> </ul>  |
|------------------|--|
| Financial        | <ul> <li>4.3% TBV dilution at closing, inclusive of all transaction costs, with an earnback of 2.9 years<br/>using the crossover method<sup>1</sup></li> </ul>               |
| Impact           | <ul> <li>~8.4% tangible common equity / tangible assets estimated at closing</li> </ul>  |
|                  | <ul> <li>~13.4% total risk based capital ratio estimated at closing</li> </ul>   |
|                  | <ul> <li>Cost savings of 30%, 25% phased-in during 2022 and 100% thereafter</li> </ul>   |
| Key              | <ul> <li>Loan interest mark-up of \$6.0 million pre-tax, fixed asset mark of \$1.5 million pre-tax and<br/>deposit interest rate mark-up of \$0.3 million pre-tax</li> </ul> |
| Transaction      | <ul> <li>Core deposit intangible of 0.70%, amortized over 10 years using sum of years' digits</li> </ul>   |
| Assumptions      | <ul> <li>One-time, pre-tax transaction costs of \$23.5 million (combined buyer &amp; seller), assumed<br/>100% at the time of transaction closing</li> </ul>                 |
|                  | No revenue enhancements modeled  |
|                  | <ul> <li>Loan credit mark (ex. PPP) of ~1.8%, or \$28.8 million pre-tax</li> </ul>   |
| Credit Mark &    | <ul> <li>PCD loan credit mark of 50.4% or \$14.5 million pre-tax (recorded as ACL)</li> </ul>  |
| CECL Assumptions | <ul> <li>Non-PCD loan credit mark of 49.6% or \$14.3 million pre-tax, accreted to income<br/>over life of loans</li> </ul>   |

Day 2 CECL reserve of \$14.3 million (1.0x Non-PCD mark, assumed at closing)

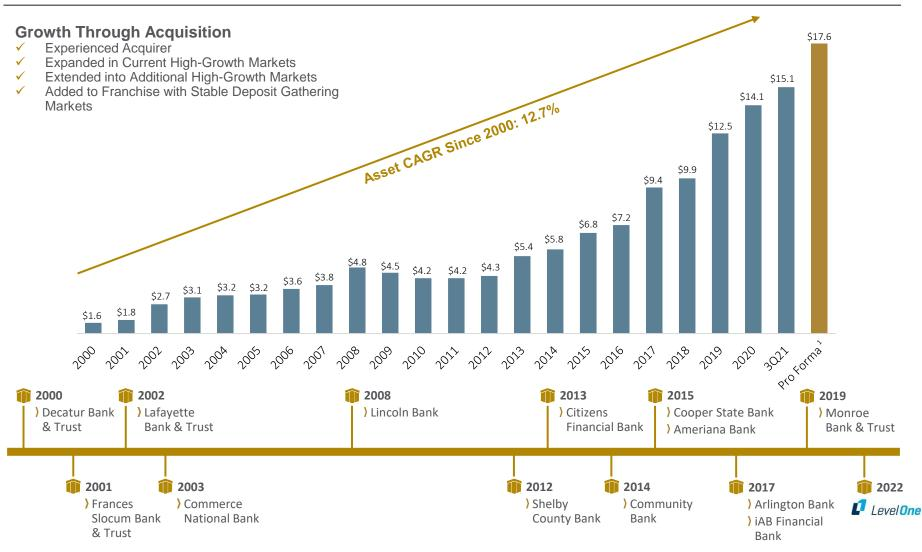
### First Merchants Corporation

.....

9

# History of Organic and Whole Bank Acquisition Growth

Total Assets (\$B)



First Merchants Corporation

- Creates a leading Midwest franchise with assets of ~\$18 billion and enhanced growth potential
- > Creates Southeast Michigan's premier community banking franchise
- > Bolsters Michigan presence and expands into highly attractive operating markets
- > Compelling both strategically and financially
- > Double-digit earnings accretion and 2.9 year tangible book value earnback period

